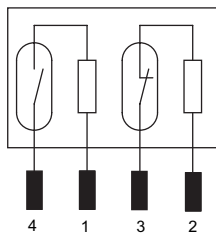


Coded Magnetic Switch Series MAK-53

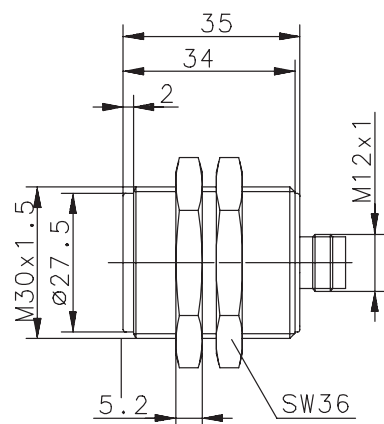
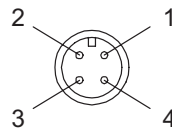
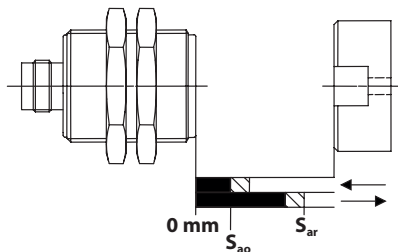
Description **MAK-5336-BCD-M12**

Article number **6490653326**

Wiring diagram



Actuation / operating distance



Technical data

Switching function	N.O., N.C. combined	
Reference magnet	TK-43-CD/2 (6402043069)	TN-43-CD/2 (6408043070)
Assured operating distance - ON	$S_{ao} \geq 5 \text{ mm}$	$\geq 5 \text{ mm}$
Assured operating distance - OFF	$S_{ar} \leq 14 \text{ mm}$	$\leq 14 \text{ mm}$
Repeat accuracy	R	$\pm 0,1 \text{ mm}$, under same geometrical conditions at the same temperature
Utilization category	DC-12	
Frequency of operating cycles	f	1 Hz

Electrical data


Max. voltage	30 V _{DC}
Max. switching current	0,08 A
Max. switching capacity	0,25 W
Internal series resistors	27 Ω , per channel
Protection class acc. to EN IEC 61558	III (safety extra-low voltage)
Note	Combinations of switching voltage and switching current must not exceed the maximum switching capacity.

Mechanical data	
Enclosure	PA 6, red; encapsulated reed contact
Temperature range	-5 °C ... +70 °C
Mechanical life	3 x 10 ⁸ operating cycles
Vibration	10 G (10 - 1200 Hz)
Shock	10 G (11 ms, ½ Sinewave)
Protection type	IP 67 acc. to EN 60529 (only in fully locked position with it's plugs)
Pollution degree	3 acc. to EN 60947-1
Termination type	Plug M12 x 1
Assembly position	optional (assembly on ferromagnetic material means reduction of switch distance)

ID for safety engineering	
B10d	20 x 10 ⁶ cycles (20 % load) 0,4 x 10 ⁶ cycles (nominal load)
Mission time	20 years

Standards	
	DIN EN ISO 13849-1
	EN 60947-5-3
Note	The EN 60947-5-3 standard is only fulfilled by a complete system that consists of a coded magnetic switch with related actuator and suitable safety controller.

EU Conformity	
	acc. to directive 2006/42/EC (Safety-of-Machinery-Directive)

Approvals	
	RU Listed / Class 2 Power source

Notes	
Contact protection must be provided for inductive and capacitive loads.	